



# 63Z Truck-Mounted Boom Pump

Technical specifications

# **Benefits and features**

## The boom — robust and lightweight

The 63Z delivers optimized performance in a lighter footprint. With a new duo block that lifts the boom faster than its predecessor, it offers a more user-friendly experience through its intuitive design.

#### Engineered to save time and money

- Robust components with high wear resistance
- Many maintenance-free and standard components
- Quick and easy maintenance access
- Bolt-on parts such as the pipe bracket

The 63Z lubricates the first boom cylinder and the slewing bearing and hub independently, allowing the operator to remain safely on the ground. This is not just faster and more cost-effective; it also increases the components' service life.

Fewer movements increase service life



# The top choice for tight spaces

Challenging jobsites have met their match. The 63Z-Meter's 3-section outrigger design provides the required flexibility to get into tight areas. It's the advantage you need when working under restrictive setup conditions.

### Narrower support with One-Sided Support (OSS)

With OSS, the outrigger footprint is reduced even further. This ensures that the boom's total reach on the fully supported side is optimally used.



## Other benefits at a glance

### Boom

- 5-section Multi-Z boom design with 203' 9" (62.1 m) vertical reach
- Equipped with 5" (125 mm) pipe on all boom sections for efficient concrete delivery
- Robust and lightweight design
- No dead space, more flexibility
- Reduced boom vibration improves safety
- Fast control response characteristics
- Lubrication for first boom cylinder and the slewing bearing
- Standard 90° and 45° elbows, with lengthened collars for a longer service life

#### Pedestal

- Fully integrated pedestal design absorbs all forces
- A robust, calm, and stable base structure
- Plenty of storage space on the deck
- Low weight offers high payload capacity
- Hopper agitator safety shutdown via Radio Frequency Identification (RFID)

### Pump

- Engineered for all common concrete types
- Free flow hydraulic system for smooth, controllable pumping
- Fully adjustable volume control for very slow pumping with full concrete pressure and boom speed
- Low hopper height allows easy discharge from a mixer truck

#### Outriggers

- Quick setup on restrictive job sites
- One-sided support (OSS) outrigger system
- 3-section outrigger design



The PRO-VANTAGE<sup>®</sup> Warranty Plan extends the coverage on all Putzmeister BSF boom pumps for a total of 36 months or 6,600 hours at no extra charge. Domestic only.

# Better performance with EPS and free flow hydraulics

## **Optimized coordination with EPS**

The computer-aided Ergonic<sup>®</sup> Pump System (EPS) ensures a better performance. EPS controls the pumping process using computers to reduce boom vibration, resulting in an overall smoother performance. Ergonic<sup>®</sup> Output Control (EOC) controls the engine speed with lower fuel consumption, wear, and noise. Unfavorable areas are automatically avoided. The same applies to the SN control system and Push Over – they ensure that the concrete column is pushed gently and wear-intensive pressure peaks are avoided.



## Free flow hydraulics in a closed loop system

- Changes in material pressure in the delivery line are reduced to ensure smooth pumping and a consistent concrete flow.
- The intelligent design minimizes wear-inducing pressure peaks, increases service life, and makes our pumps extremely powerful.
- Rapid change-over of the stroke means higher outputs, a smoother flow of concrete, and less boom bounce.
- There is greater pump output due to the efficient use of all available energy.

## **Standard features**

## **Concrete Pump Unit**

- Free flow hydraulics
- Multi-piece piston cups
- S-Valve 2318 hard-faced (9" to 7")
- RS 909 clean out hopper w/ solid polyurethane fold down back splash
- Hardox remixer paddles
- Hopper vibrator
- Hopper grate cut-out device (RFID)
- Hard-chromed material cylinders
- Proximity switches w/ indicator
- Hydraulic outriggers front & rear
- Snap-locks for outriggers & bubble level indicators
- 406 psi (28 bar) high pressure water pump
- 312 gal (1,180 L) outrigger water tank
- Auto-lube grease system boom
- Auto-lube grease system hopper / pedestal
- Gauge Port Central (GPC)
- Loading decks for pipe and accessories
- Modular bolt-on flatpack
- Large side-mounted aluminum toolboxes
- Swing out step (left side)
- Operator Supervision Warning System (OSWS)
- 5" delivery line all boom & deck pipe sections
  Proline 3000 w/ 10 ft (3 m) delivery hose w/ coupling
- Electric oil cooler
- Wash out kit & hose
- Light kit package at boom, pedestal, & hopper
- One-Sided Support (OSS) Outriggers
- 4 outrigger pads w/ 2 side compartments
- Wireless & cable remote
- Outrigger auxillary fuel tank (DOT approved)
- Outrigger saddle tank / fuel selector valve

### Unit Control System

- Ergonic 3.0 w/ Ergonic Output Control (EOC)
- Standard world pattern
- Radio remote w/ Ergonic Graphic Display Remote Control (EGD-RC) w/ full proportionality & 20 m cable back-up option
- Ergonic Graphic Display in control cabinet
- Cable remote w/ full proportionality
- Remote on/off of concrete pump & remote engine off

#### Miscellaneous

- Ship-away kit w/ basic maintenance tools
- Operational and spare parts manuals
- High quality paint finish

# High value with low operating costs

The common parts strategy for all Putzmeister truck-mounted concrete pumps makes it easy for you to manage your fleet, saving you time and money when its time to service your pump. Robust, maintenance-free components and a lower requirement for operating materials keep service costs low.

# ROBUST COMPONENTS MAINTENANCE-FREE COMPONENTS HIGH WEAR RESISTANCE PUTZNEISTER PUTZNEISTER PERFORMANCE

## **Other Available Options**

High pressure washer (2000 psi / 138 bar)

Hopper step (right hand side) hinged

Oil tank heater

Partial Flow Filter / Dehydrator

Squeeze valve air line installation Squeeze valve installation w/ PM EQV part Wash-out hose reel kit Water tank heater

# iLS pump – highlights

The Putzmeister iLS pump generation is setting standards across the board

The heart of every truck-mounted concrete pump is the pump itself. The iLS pump generation delivers significantly improved data across the board and is the logical advancement of the tried and proven HLS generation.

#### Hopper

The hopper has a user-friendly and lowmaintenance ergonomic design. It is RFID protected, the grill is welded, and the hopper cover can be locked in 4 positions.

## Lubrication system

The grease cycles have been adapted to better protect all concrete bearings from wear.

#### Concrete cylinder

Eliminating the constriction before the S transfer tube has resulted in calmer pump behavior and improved efficiency. On longer sections, the reduction from 250 mm to 180 mm occurs only in the S transfer tube.

#### **Drive cylinder**

Hydraulic circuits further relieved through automatic stroke compensation and the elimination of pressure peaks in the end bearings.

#### Seals

Designed for maximum reliability for outstanding system performance.

LONGER SERVICE LIFE LOW MAINTENANCE OPTIMIZED EFFICIENCY OPTIMIZED ACCESSIBILITY EASY CLEANING BEST PERFORMANCE!

### S transfer tube

The hardened valve operates smoothly and guarantees extreme durability.

# S transfer tube swivel bearing

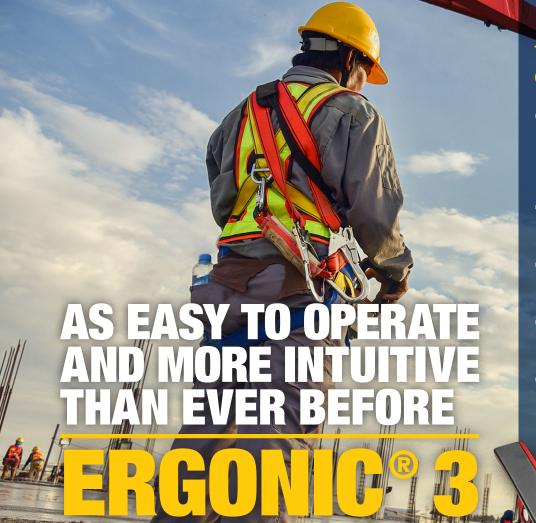
The hopper wall thickness and bearing surface have been doubled for maximum reliability.

### 5

## **Special features**

- Fuel savings of up to 25%
- 3% increased efficiency with leak prevention
- 10% better suction resulting from the elimination of constrictions in the concrete flow
- Optimized drive unit
- Optimized conveying unit ideal for the heaviest concretes
- Reduced wear for long service life
- Optimized accessibility for maintenance and service
- Automatic stroke correction without pump interruption
- Field-tested and robust
- Reduced noise

# Ergonic<sup>®</sup> 3 – highlights



# The new Ergonic<sup>®</sup> 3 – clear, fast, and safe

- Continuous operating concept for all Putzmeister products with the same functions and displays – whether on the radio remote control or the Ergonic Graphic Display (EGD).
- Intuitive work and quick reactions thanks to a clear menu structure and intuitively arranged functions.
- Full overview of machine status on the radio remote control and EGD (incl. valves, sensors, and LEDs on fuses).
- Detailed fault management: Faults are easy to detect and rectify even without a Putzmeister technician.
- Multi-level emergency operation keeps the machine running even in the toughest conditions.

# Pumping made smart

If our concrete pumps are the heart of Putzmeister machines, then the Ergonic system is the brain.

As a switching center, the microprocessorsupported control systems regulate the functions of concrete pumps and placing booms.

# Always by your side – Ergonic® 3 inside

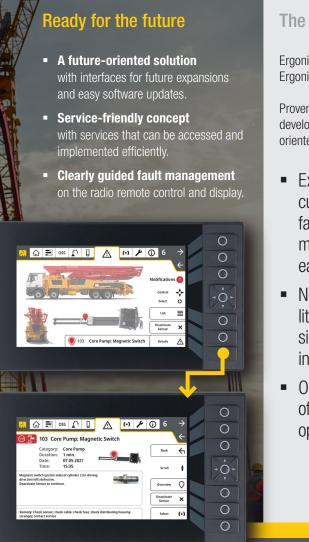
# **EPS** Ergonic Pump System

Takes control of the concrete pump for optimized pumping.

# **EOC** Ergonic Output Control

Regulates the optimum motor speed for smooth operation with fuel efficiency and low wear.





# The best of two worlds

Ergonic<sup>®</sup> 3 is the logical evolution of Ergonic<sup>®</sup> 1 and Ergonic<sup>®</sup> 2.

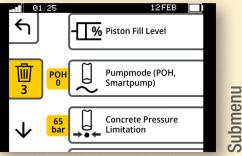
Proven features are maintained, others developed further, and new and future-oriented functions are integrated.

- Experienced Putzmeister customers quickly become familiar with operation, making the switch incredibly easy.
- New customers will need little training or instructions since operation is so intuitive.
- Once learned, a wide variety of machine models can be operated.

# Keeping an overview in every situation

- The static menu bar guides users through the available functions.
- Neatly and intuitively arranged functions.
- Simple menu structure with a maximum of two submenu levels.
- Main menu with all standard functions and additional details in submenus.





# **SIMPLE OPERATION**

Easy and intuitive, for all machine operators.

# **RELIABLE OPERATION**

With a comprehensive fault management.

# **DETAILED FAULT MANAGEMENT**

Comprehensive fault messages with suggested solutions.

# You can rely on Putzmeister – service, parts, and training

# Everything that sets service apart

Putzmeister provides first class service with swift assistance, meaningful advice, and a reliable supply of genuine Putzmeister parts and accessories in over 120 countries.

#### Ideally placed to support you

We continuously train our service technicians, provide a close-knit information network, and the latest equipment to consistently strive to meet our customers' needs.

Our employees have all the relevant technical information about your machine at their fingertips, allowing us to provide you with the best possible support for emergencies, repairs, or preventive maintenance.



# Our services for cost-effective work

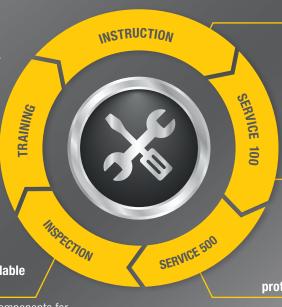
The Putzmeister service support points offer you these services - all provided by our experienced service staff:

# Customer training – benefit from expert knowledge

Practice-oriented learning offers many benefits: Master the machine and all of its special features, use the machine to optimum effect, reduce operating costs, and avoid operating errors.

# Mandatory machine inspection – calculable costs instead of incalculable failures

Visual inspection and functional check of components for 100% safety. The hydraulic system with cylinders, electrical system, and core pump are also inspected.



#### Introduction at handover – everything correct from the get-go

You and your team can adapt perfectly to all features and innovations.

#### 100 hours of customer service – avoid potential sources of error

Receive a status report on your concrete pump per the Putzmeister service plan.

# 500 hours of customer service – protect your investment, retain your value

Our technical customer service team is the number one choice for checking the safety and wear of your machine.

## Putzmeister Academy -Service Schools

We want to make sure you get the most from your Putzmeister equipment. To maximize the use and profitability of your investment, take advantage of the regular training seminars at our Wisconsin headquarters.



Service Schools cover maintenance, operation, and inspection of boom pumps, Telebelts, and Thom-Katts. They include hands-on training, problem-solving exercises, hands-on presentations, and safety training.





# Product and training information — whenever, wherever

We consistantly provide the most up-todate product and training information through our YouTube channel. From the comfort of your own home to on the jobsite, you have access to hundreds of videos that showcase the latest and greatest Putzmeister products, how-to videos, demonstrations, and much more.

# Genuine parts for maximum availability

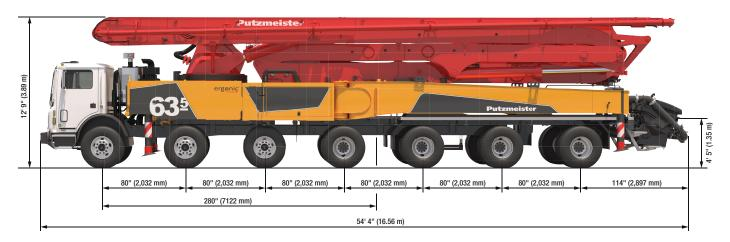
We use only genuine Putzmeister parts in our workshops to guarantee consistent quality. You can be sure that your machine meets the tough requirements with maximum performance and availability.

- Immediate availability worldwide through our extensive dealer network
- Longest possible service life and maximum reliability
- Minimal maintenance and repair work thanks to high-quality materials and tested quality
- Quick and easy replacement with precise fitting and no variations in quality
- Safety for your customers, your personnel, and your investment



# 63Z-Meter Truck-Mounted Specifications

Machine Dimensions		
	Imperial	Metric
Length	54' 4"	16.56 m
Width	8' 2"	2.50 m
Height	12' 9"	3.89 m
Wheelbase	280"	7,112 mm



40' 7" (12.36m)

# Based on Model BSF63-5RZ.18HLS MACK 146R-MP8 US10.

Dimensions will vary with different truck makes, models, and specifications.

Weights are approximate and include pump, boom, truck, driver, and full fuel tank. Varies with options selected.

Maximum theoretical pump values listed.

\* Applies to units mounted on a PMA stock truck - Mack 146R-MP8 US10.

• Standard delivery line system rated at max line pressure of 1,233 psi (85 bar)

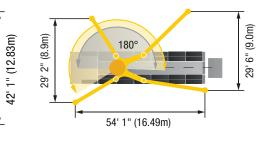
#### **Outrigger Spreads**

	Imperial	Metric
Front — L - R I hydraulically extended out & down	38' 4"	11.69 m
Rear — L - R I hydraulically swing out & extend down	42' 1"	12.83 m

#### Standard

38' 4" (11.69m)

### **One-Side Support (OSS)**

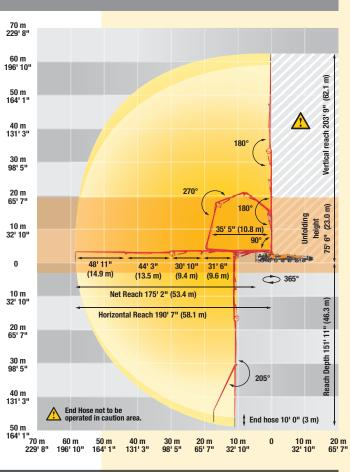


Weight		
	Imperial	Metric
Front axle weight	54,418 lbs	25,137 kg
Rear axle weight	74,302 lbs	33,703 kg
Approximate total weight	129,720 lbs	58,841 kg

Boom			
Roll-Z-folding Design	Imperial	Metric	
Height & Reach			
Vertical reach	203' 9"	62.10 m	2
Horizontal reach	190' 7"	58.10 m	(
Reach from front of truck*	175' 2"	53.40 m	19
Reach depth	151' 11"	46.30 m	į
Unfolding height	75' 6"	23.00 m	10
			4
5-Section Boom			1:
1 <sup>st</sup> section articulation	90°		;
2 <sup>nd</sup> section articulation	180°		9
3 <sup>rd</sup> section articulation	180°		6
4 <sup>th</sup> section articulation	270°		6
5 <sup>th</sup> section articulation	205°		1
			32
1 <sup>st</sup> section length	35' 5"	10.80 m	
2 <sup>nd</sup> section length	31' 6"	9.60 m	
3 <sup>rd</sup> section length	30' 10"	9.40 m	1
4 <sup>th</sup> section length	44' 3"	13.50 m	32
5 <sup>th</sup> section length	48' 11"	14.90 m	6
			6
General Specifications			9
	Imperial	Metric	9
Pipeline Size (ID) metric ends	5"	125 mm	4
Rotation	365°		1;
End hose — length	10' 0"	3.00 m	
Evel been discussion	<b>C</b> 11	105	- 10

5"

End hose — diameter



Range Diagram

Pump			63Z.16 H		63Z.17 iLS
		Imperial	Metric	Imperial	Metric
Output	Rod side	209 yd <sup>3</sup> /hr	160 m³/hr	—	
	Piston side	141 yd <sup>3</sup> /hr	108 m³/hr	222 yd <sup>3</sup> /hr	170 m <sup>3</sup> /hr
Pressure	Rod side	1,233 psi	85 bar	—	—
	Piston side	1,885 psi	130 bar	1,233 psi	85 bar
Material cylinder diameter		9"	230 mm	10"	250 mm
Stroke length		83"	2,100 mm	83"	2,100 mm
Maximum stroke	es Rod side		31		—
per minute	Piston side		21		28
Volume control			0-Full		0-Full
Vibrator			Standard		Standard
Hard-chromed n	naterial cylinders		Standard		Standard
Hydraulic syster	n		Free Flow		Free Flow
Hydraulic syster	n pressure	5,075 psi	350 bar	6,092 psi	420 bar
Differential cylin	ıder diameter	5.5"	140 mm	4.5"	115 mm
Rod diameter		3.1"	80 mm	3.1"	80 mm
Maximum size a	iggregate	2.5"	63 mm	2.5"	63 mm
Water tank — o	utrigger	312 gal	1,180 L	312 gal	1,180 L
		5	,	0	,

125 mm

# Here for you every step of the way

## **Our Putzmeister Promise**

We build machines that increase your production and give you a competitive edge – and these machines are continuously developed. Innovative technologies and durable quality need to adapt to your everchanging daily challenges. Our products stand for optimum output with low fuel consumption, wear, and costs.

Our customers will always have a thinking, intelligent partner in all their undertakings; a partner that will deliver to their exact requirements regardless of the complexity of the task or the remoteness of the scale. With knowledge and understanding backed by experience, we approach every task with renewed enthusiasm – be it a small scale construction or a mass assignment, tight deadlines, or unique concreting and manufacturing needs.

### Your Putzmeister Team







